20 25

OPTIONS GUIDE










Table of Contents Interior Options

Evermore Custom Cabinetry	3
Kitchens	
Cabinets	4-6
Sinks	7
Backsplash	8
Bathrooms	
Sinks & Vanities	9
Tubs & Showers	10-11
Fireplaces	12
Built-In Components	13
Faucets	14
inHouse Experience	15
Lighting	16-17
Interior Doors & Trim	18
Walls & Entertainment Centers	19
Utility Room	20
Attic Access, Ceilings & Soffits	21



Shown with: Twin Peak Dormer with Bumpout & Full Eave, 10' Dormer with full eave and Bumpout 74, White Vertical & Shake Siding, Market Square Dutch Lap Siding, Window Lineals, 2-Panel Half Lite Element Glass Front Door & 4-Lite with Glass Rear Door.

Commodore Homes of Indiana offers many optional features for you to personalize your home. This brochure represents a sample of the choices we offer. Ask your sales representative for more details on additional options and choices available.

Exterior Options

Siding & Porches	22
Doors	23
Windows	24-25
Dormers	26-27













CABINETRY SELECTIONS



French Country Oak Mission Flat Panel



Rustic Elm Oak Mission Flat Panel



Hickory Mission Flat Panel



Latte Mission Flat Panel



Verde Painted Mission Flat Panel



Deep Blue Painted Mission Flat Panel



Silk Painted Mission Flat Panel

KITCHEN



Chef's Choice Range Hood

Available in Stainless Steel & Black



Island Range Hood

Available in Stainless Steel



Crescent-Edge Countertops



Craftsman Range Hood N/A in HUD



12" Open Shelf with Black Iron Braces



Drawer Over Door Construction



Closet Maid Shelving



Microwave Wall Oven and Cook Top Stainless Steel Only



Glass Door Insert (Glass Style may vary)





42" Height Overhead Cabinets



Top Pull Hardware - Std Choice



Quartz Countertops







Brushed Gold Brushed Nickel Brushed Black

Two Toned Hardware

- Nickel Pull with Matte Black
- Matte Black Pull with Gold



Cabinet Profiles



42" Overhead (Standard Choice)



City Scape (Standard Choice)



Accent on Back of Island
Available in Shiplap or Tambor



Century Cabinet Crown w/ Soffit (Optional)



Beverage Center Coffee Bar




K-Cup Drawer



Spice Rack Drawer



Pan Rack Pull-Out



Pull out Trash Container Drawer



MF-51 Pantry



3/4 Corner Lazy Susan Where Available



Pull-Out Shelves in Base Cabinets Pulls Out on Bottom

KITCHEN SINKS



Drop-In Double Bowl Black Stainless Sink
- Black/Gold Coil Spring Pulldown (Optional)



33x22x8 Stainless Steel Sink



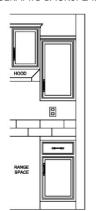
Apron Front Galley Sink - Includes: Brushed Nickel & Black Coil Spring Faucet w/Pull Out Sprayer, Mini Bowl, Colander, Sink Cover, Chopping Board, & Strainer

KITCHEN BACKSPLAS

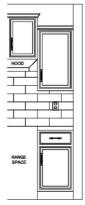
SHAW SAN FRANCISCO

4X8 CERAMIC BACKSPLASH

MIDDLETOWN SQUARE & STENCIL 4X12 CERAMIC BACKSPLASH



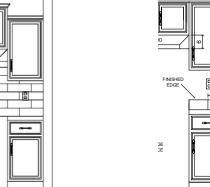
RUSTIQUE WHITE BRICK 2X18 CERAMIC BACKSPLASH



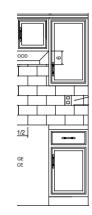
MIDDLETOWN SQUARE & STENCIL

FULL 4X12 CERAMIC BACKSPLASH

RUSTIQUE WHITE BRICK FULL 2X18 CERAMIC BACKSPLASH



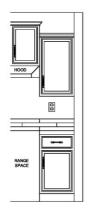
PERFIT MOSAIX CAPSULE FULL 12X18 CERAMIC BACKSPLASH



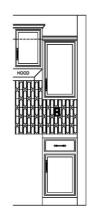
SHAW SAN FRANCISCO

FULL 4X8 CERAMIC BACKSPLASH

GROUTLESS TILE FULL 12X18 CERAMIC BACKSPLASH









To see all Colors available please reference the Decor Brochure

BATHROOMS



Soffit with Lights and Ship Lap Accent



Corian Countertop shown with optional Undermount Sink & Waterfall Faucet



ZTT2132 Linen Cabinet Over Commode



Black Framed Mirror



LED Black Framed Mirror



Twin Towers in Bath



Square Sink (Standard)



3/4 Wall at Shower on 4'x6' and 4'x8' Showers (Shown with optional Shiplap. Standard drywall with hooks)



ZMO-209 Recessed Medicine Cabinet with Solid Door or Mirror



Medicine Cabinet 3 Door Also Available

TUBS & SHOWERS



Free Standing Tub



60" Garden Tub 60 x 42




54" or 60" Shower - Where Available and Shown with Optional Transom window



Ceramic Bench For 4x8 Shower Requires Ceramic Floor



Tranquility Shower Includes: 4'x8' Ceramic Tile Shower, Ceiling Mount Rainfall Shower Head, Adjustable Hand-held Shower Head and 2 LED Surface Mount Lights This Shower Now INCLUDES A ROLLING BARN DOOR



4x6 with Ceramic Floor with Rolling Barn Door




60" Ceramic Shower with Rolling Barn Door Available with Bench



Curved Shower Curtain Rod (Included in Drape Package) Available in Brushed Nickel & Black





Ceramic Tile Floor Walk-in Shower For 4x6, 4x8 & 60"



Wood Shower Seat



54" Ceramic Shower with or without Seat *Where Available and Includes Glass Doors. Optional Black*

Note: All Ceramic Showers Tile Ran To Ceiling



30"x60" Accessible Shower Includes: 3/4" threshold, grab bars, folding seat and hand held shower

FIREPLACES



Exterior LED Fireplace with Chamclad



Full Grand Rapids Field Stone Fireplace Half Grand Rapids Available



Full Amber Ashler Stone Fireplace Half Amber Ashler Stone Fireplace Available



ZMF-492 LED Fireplace Entertainment Center with Shelves & Bench



Half Copperton Stackease Fireplace Full Stackease Fireplace Available



LED Fireplace with Monarc Surround



MF-493 Fireplace with Shiplap

BUILT-IN COMPONENTS



1CO Double Rod Closet Organizer



Sweater Closet Organizer with **Drawers**



Commodore Homes offers a variety of accent cabinets to choose from and even more ways to combine them. Make your own combination(s) that best suits your lifestyle.

Ask your home consultant for more details of our Built-In Components that are available.



Wire Shelf with Hanger Bar



7CO Corner Sweater Closet Organizer with Shoe Rack



- AC188415-1 Locker (2 Shown Left & Right)

- ZAC188415-4 Storage Cabinet (Center)



Closet Maid Shelving



Under the Stair Options

- Bench (shown), Hutch, Desk, Beverage Center

OPTIONS GUIDE •

FAUCETS

All Available in Brushed Nickel or Black



Pull-Down Gooseneck Kitchen Faucet



Black/Nickel Coil Spring Faucet



Black/Gold Coil Spring Faucet



Nickel Coil Spring Faucet



Standard Kitchen or Utility Sink Faucet



Waterfall Bath Lavatory Faucet



Adjustable Hand-Held Shower Head



Wall Mount Rainfall Shower Head



Bath Lavatory Faucet



Tub/Shower Spout







Shower Head and Diverter



Customize your Dream Home!

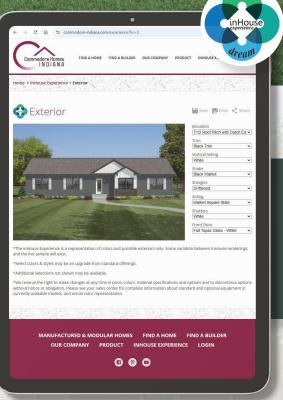
White



Customize your dream home colors to see what your house could look like. The exterior InHouse experience allows you to select a Roof Pitch with a Dormer, Siding Color, Shingle Color, Trim Color, Shake Siding, Vertical Siding to get an idea for what your home could look like with the color scheme you have selected.

The InHouse experience gives you the opportunity to design your dream Bathroom or Kitchen. Selcetions range from your countertop colors, cabinet colors, vinyl floor color, appliances, even down to your kitchen sink!







LIGHTING



3-Light Bath Vanity Fixture

Available in Brushed Nickel/Matte Black or Brushed Gold/Matte Black



Matte Black Dome with Wood Accent



Stem Light
Available in Brushed Nickel or Matte Black



4-Light Open Cage Light Available in Matte Black Only



Sconce Light

Available in Matte Black



Corded Globe Pendant Light

Available in Matte Black or Black/Gold

ELECTRICAL



Ceiling Fan with White Blades



Cable Access Wall Plate 1-high & 1-low



USB Recept



LED Surface Mount Can Light Where available (Available in Black)



Gatsby Exterior Light



Cabinet Door Over Panel Box

ORS &TRIM





White 2-Panel Door Available in Hollow Core or Solid Core Also Available in Stained French Country & Natural Stained



Sliding Barn Door Available in White or Country



Contemporary White Trim Package Includes 5 1/4 Baseboard

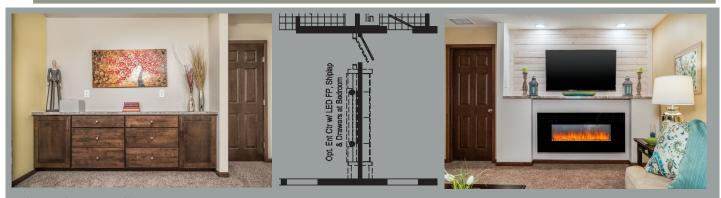


Lever Passage Set Black Only

Stained Wood Interior Package (French Country & Natural)

- Stained Wood Door & Window Casings, Door & Window Jambs & Baseboard Moulding
 - Stained 2-panel Solid Wood Doors
 - Stained Wood Door and Window Jambs

WALLS & ENTERTAINMENT CENTERS



Glo and Sto Wall Includes: Entertainment center, Led fireplace, 6" LED Lights, 2 computer jack recept combos and Drawers/Storage on bedroom side.

*Shiplap accent separate option



ZMF-488 Entertainment Center Includes: Cabinets, Floating Shelves, and Shiplap or Tambour Entertainment Center.



Entertainment Wall Includes: Bumpout, Cabinets, 2 - Casement Windows, Entertainment Center and 3 Can Lights. Where Available Replacing 2 Windows



Ship Lap or Tambour Accent Wall



Cham Clad Accent Wall - 2" Also Available in 6" Chamclad



MF-472A Drywall Recessed TV Center Includes: Light Soffits and Ship Lap Accents

UTILITY ROOM



Laundry Center ZMF-413 Washer and Dryer Shown are N/A



Boot Bench Where Available: 30", 36", 48", 54" & 60"



Water Heater Access Panel with Coat Hooks



Wire Shelf Laundry Area



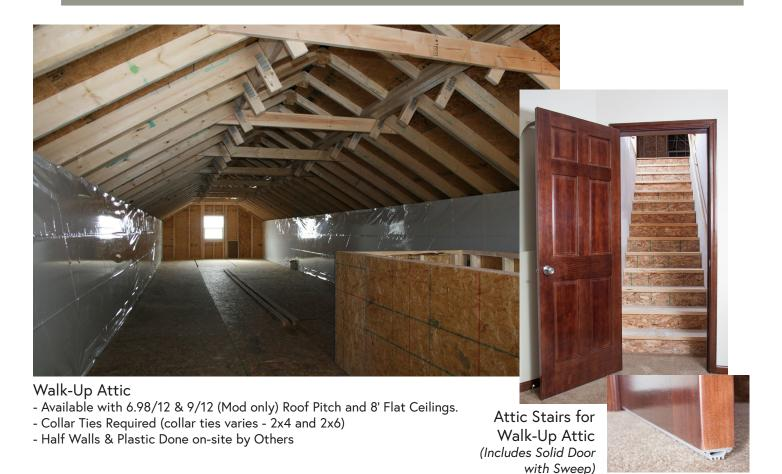


 $\label{thm:continuous} \mbox{Utility Sink - Where Available and Standard in some models}$



ZMO-219 Utility Overhead Cabinets

ATTIC ACCESS, CEILINGS, & SOFFITS





Century Cabinet Crown and Soffit



Inset Tray Ceiling - Where Available with Optional Cham Clad



Drywall Tray Ceiling - Where Available Ceiling Cove N/A

Available Ceiling Heights 8' Flat, 8'6" Flat, 9' Flat, 7'-6" Cathedral



Finished Ceiling Joint



Rounded Archway

SIDING & PORCHES

- Std. Dutch Lap Siding

Colors Available: White, Country Beige, Driftwood, Cypress, Clay, and Greystone

- Market Square Dutch Lap Siding

Colors Available: Lighthouse Red, Graphite, Slate, Indigo, and Carbon

- Craneboard Siding R-4 (Double 7")

Colors Available: Country Beige, Clay, Driftwood, White, and Cypress

- Craneboard Siding (Double 7") Market Square

Colors Available: Lighthouse Red, Graphite, and Slate

- Smart Lap Siding

Colors Available: Snowscape White, Midnight Shadow, Abyss Black, Garden Sage, Redwood Red, Tundra Gray, and Timberland Suede

- Smart Lap Trim

Colors Available: Snowscape White, Prairie Clay, and Abyss Black

- Smart Lap Shake Accent

Colors Available: Abyss Black, Snowscape White, Midnight Shadow, Prairie Clay

- Smart Lap Board & Batten

Colors Available: Abyss Black, Snowscape White, Midnight Shadow, Prairie Clay

- Vinyl Shake Accent

Colors Available: White, Clay, Carbon and Black Walnut

- Vertical Siding Accent

Colors Available: Clay, White, Carbon and Greystone

- Clay Package

Includes: Low-E Argon Windows, Fiberglass 6-panel Front Door, Fiberglass 6-panel Rear Door, Coordinating Facia and Soffit *Clay Windows N/A in Double Hung

- Black Package

Includes: Soffit/Facia, Drip Edge, and Windows

- Raised Panel Shutters

Colors Available: Burgundy, White, Brown, Clay, Grey, and Black

- Window Lineals

Colors Available: White, Black and Clay

- Architectural Shingles

Colors Available: Driftwood, Onyx Black, and Estate Gray



Flip Up Service Window



12' Porch -Available on 28 Wide & 32 Wide - 8' porch Also Available (steps and railings done on site by others)

12' Deck -Available only on the 2LM2007P





Black Railing

Exterior Fireplace and Composite Decking





Shown with: 6.98/12 Roof, 27'-4" Twin Peak Dormer with Bumpout, Round Top Front Door Discontinued - See Page 8 for Selections, Sidelite, Window Lineals, Vertical and Shake Siding Accent and Garage (Built on-site by others)

EXTERIOR DOORS



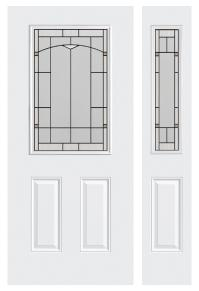
6-Panel Front Door (standard)



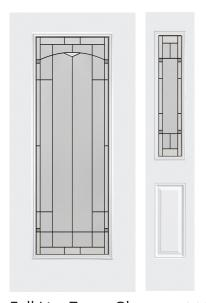
Craftsman Front Door (Available Also in Stained Wood)



Full View & 2-Panel with 1/2 Glass Door with Internal Blinds (Blinds White Only)



2-Panel Half Lite Topaz Glass Side Lite Available



Full Lite Topaz Glass (Available Also in Stained wood) Side Lite Available



Swing Patio Door with Adjustable Internal Blinds (N/A in Black)

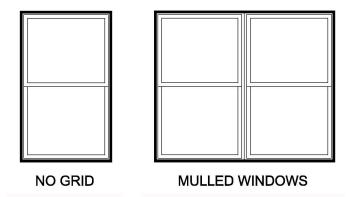


6' Vinyl Sliding Glass Door

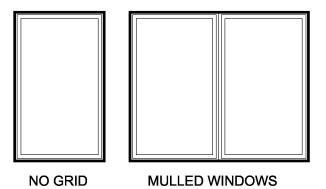


10' Vinyl Sliding Glass Door Where Available

SINGLE AND DOUBLE HUNG WINDOWS



CASEMENT WINDOWS

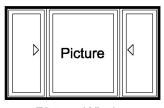


Single Hung Double Pane Double Low-E
Windows Available in:
• White • Clay • Black

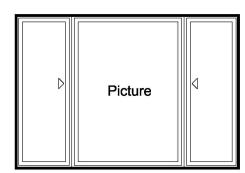
Double Hung Triple Pane Low-E Windows Available in:

White

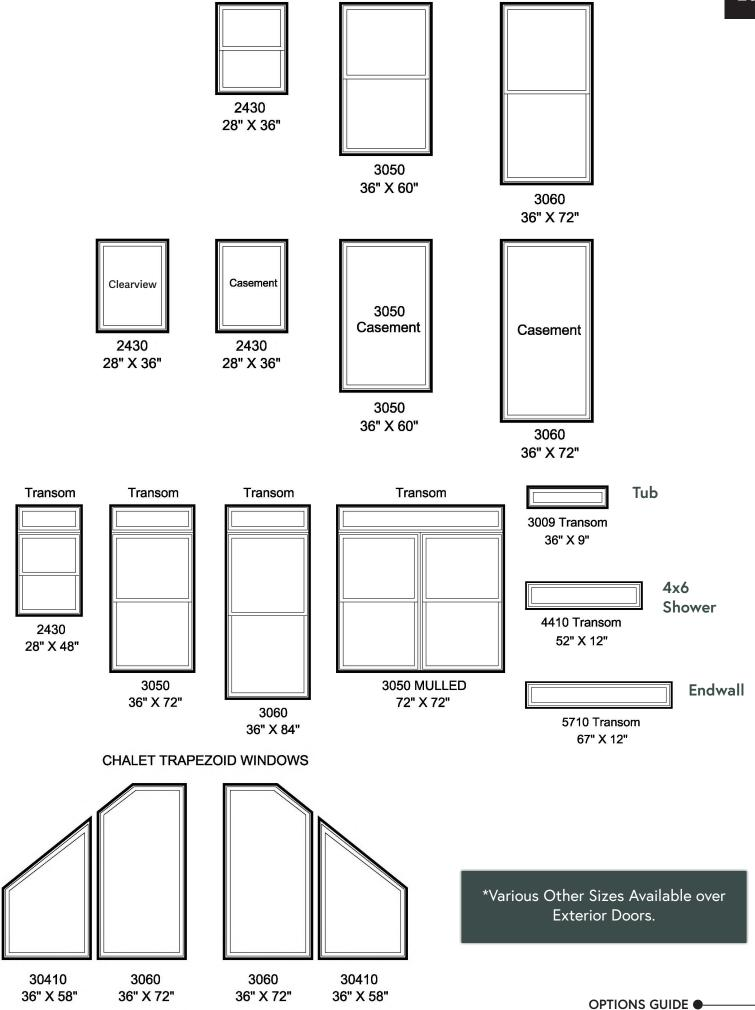
Casement Windows Available in:
• White • Clay



Picture Window 60" X 36"



Picture Window 88" X 60"



DORMERS



22' Flush Dormer Available in: Fixed, 5/12, 6.98/12 & 9/12 Roofs



27'-4" Twin Peak Dormer Available in: 5/12, 6.98/12 & 9/12 Roofs



10' Flush Dormer Available in: Fixed, 5/12, 6.98/12 & 9/12 Roofs



22' Twin Peak Dormer with Box Bay Available in: 5/12, 6.98/12 & 9/12 Roofs



Twin Eave at Dormer with Full Eave Available with: 22' & 27'-4" Flush Dormers



10' Box Bay 74 Available in: 5/12, 6.98/12 & 9/12 Roofs



27'-4" Twin Bays Available in: 5/12, 6.98/12 & 9/12 Roofs



Window with Egress for 9/12 Roof Available with: 27'-4"Flush, Twin Peak or Twin Peak with Bumpout Dormers



6' Cape Dormer (shown) Available on 9/12 Roofs Only 4' False Dormer Available on 6.98/12 & 9/12 Roofs Only

8' Cape Dormer Archtop N/A Available on 9/12 Roofs Only



PACKAGES & BUMPOUTS



Front End Singlewide 4" Bumpout



Clay Package Includes: Low-E Argon Windows, Fiberglass 6-panel Front Door, Fiberglass 6-panel Rear Door, Coordinating Facia and Soffit *Clay Windows N/A in Double Hung



8' Box Bay 80 with Shed Roof for 5/12 & 7/12



Black Package
Includes: Soffit, Facia, Drip Edge, and Windows
*Note: Shown with Optional Cedar Accent and Smart Panel

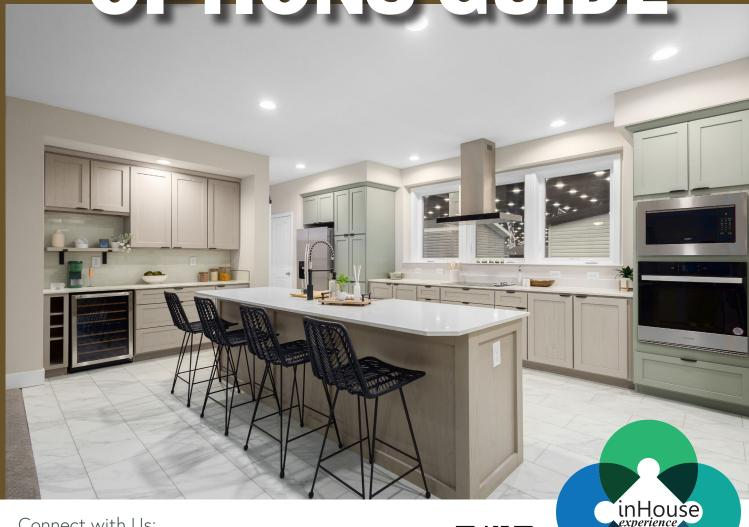


7' Shed Dormer for 7/12 *Note for 9/12 it will be 8'



Cham Clad Siding - 6" or 2" Profile Optional Millenian Wedge Dormer Shown

OPTIONS GUIDE



Connect with Us:









www.commodore-in.com





www.commodore-in.com/inhouse-experience



GOSHEN

1902 Century Drive Goshen, IN 46528 574-971-3443

Note: Because of varying state requirements and optional equipment, some or all of the utility locations may change per floor plan. (i.e. furnace, stairwell, etc.) Consult your factory representative for exact specifications.

Your Independent Builder is:

Your purchase contract including options is with your retailer who is an independent contractor, not our agent, and is responsible totally for any alterations, exchanges, additions or attachments made in or to your home AP 2/25

All descriptive representations of the products on this brochure are believed to be correct at the time of publication. However, due to continued product improvement and changes in suppliers design and production, accuracy cannot be guaranteed. Therefore, equipment colors, material specifications, prices and model availability are subject to change without notice All information and images contained in this brochure are property of Commodore Homes and for the use by active dealers of the company only. ©